matheola.cal 1093

Model Code F2523

date of issue 24-03-17 revision 00 revision of 24-03-17 (the present replaces any previous versions)

Designer: centro studi interno.

Structure: pinewood, beechwood, multilayer and plywood covered with polyurethane foam covered with 100% polyester layer, additionally wrapped with thermo-bonded textile fabric coupled with cloth.

Spring system: elastic webbing.

Seat Padding: seat cushions in diversified density ecological polyurethane foam, covered with a feather mix thin mattress, additionally wrapped with thermo-bonded textile fabric coupled with cloth.

Back Padding: back cushions in diversified density ecological polyurethane foam, covered with a feather mix thin mattress, additionally wrapped with thermo-bonded textile fabric coupled with cloth.

Arm Interior: ecologic polyurethane foam covered with 100% dacron polyester padding, additionally wrapped with thermo-bonded textile fabric coupled with cloth.

Removability: removable covers on back cushions, seat cushions and lumbar supports.

Sewing: leather covers feasible with contrast stitching in the colors available; cuts and sewing vary on microfiber (or fabric) covers.

Mechanisms: manually liftable panel positioned on the top rear side of the sofa; the panel can be manually lifted thanks to two metal joints. A 90° rotation of the panel allows the back cushions to be repositioned, thus increasing the seat depth by 18 cm and the height of the model by 15 cm. This mechanism is not available on version: "Fixed back long side square corner".

Components: the model comes equipped with n. 1 feather mix lumbar support per back side, with the exception of versions ""Long side square corner" and "Fixed back long side square corner".

Standard feet: PVC h. 4 cm.

Please note: leather covers come in combination with Lady, a soft, suede-effect microfiber fabric, which ensures a correct breathability. Lady is a water-repellent fabric; it is placed on the back cushions' and lumbar supports' rear parts and covers the structure supporting the back (lumbar support and inner side of the panel). The pre-arranged color of fabric Lady is not always identical to the color of the leather; it does however match with it ("tone-on-tone"). Alternatively customers may choose the desired color match and indicate their color choice on the order. The colors available for this article are shown in the Lady's folder. Version O83 features a beech-wood multilayer frame, supported by metal hook brackets with nailed covering.



Density of seat and back			
Markets	Seat	Back	
I	35/piuma Medium	piuma con inserto 23	
D - NL - CH			
USA - California			
GB	35/piuma fire retardant	piuma con inserto 25 fire retardant	
Others	35/piuma Medium	piuma con inserto 23	

Note: when no values/contents are specified in the chart, please refer to 'Others' field/area.

Coverings

	suggested	not suggested	not possible
thick leathers	✓		
thin elastic leathers	✓		
natural leathers	✓		
fabric*	✓		
microfibre*	✓		
leather + split			✓
DeLuxe			✓
multi colour			✓
multi-category			
multi covering			✓

Please note: for not removable models, only one colour fabric covers are available.

Multicovering / Components / Optional vers.



1093TAV_C

Feet

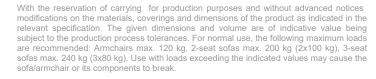


Ottoman











^{*} fabrics and microfibers are not available for the U.K. market

matheola. cal 1093

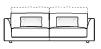


L Length - H Height - D Depth - SH Seat Height - SD Seat Depth Dimensions refer to maximum sizes of the version with closed mechanism (where available).













dimensions

L 180/71" H75/30" D109/43" SH41/16" SD55/22"

L 210/83" H75/30" D109/43" SH41/16" SD55/22"

L 230/91" H75/30" D109/43" SH41/16" SD55/22"

L 86/34" H41/16" D86/34" SH0/0" SD0/0"

L 109/43" H41/16" D109/43" SH0/0" SD0/0"

version code Description

2 seater

2 1/2 seater

3 seater

big ottoman









I 55/22"



I 105/41"

H75/30" D109/43"





1 86/34" H41/16" D60/24" SH0/0" SD0/0"

635

1 96/38" H41/16" D60/24" SH0/0" SD0/0"

H30/12" D15/6" SH0/0" SD0/0" 656

SH41/16" SD55/22" 110

L 105/41' H75/30" **D**109/43" SH41/16" SD55/22"

120

L 115/45' H75/30" D109/43" SH41/16" SD55/22"

rectangular

ectang.ottoman maxi

lumbar support

1 right arm facing chair left arm facing chair

rhf maxi chair





L 86/34"

H75/30" D109/43"

SH41/16" SD55/22"









L 115/45" H75/30" D109/43" SH41/16" SD55/22"

chair without Ihf maxi chair

L 96/38" H75/30" D109/43" SH41/16" SD55/22"

maxi chair no

L 191/75" H75/30" D109/43" SH41/16" SD55/22"

right arm fac.2

1/2 str

H75/30" D109/43" SH41/16" SD55/22'

1 left arm fac. 2

L 191/75"

L 211/83" H75/30" **D**109/43" SH41/16" SD55/22"

1right arm facing



L 211/83" H75/30" D109/43" SH41/16" SD55/22"

320 1left arm facing 3



L 105/41' H75/30" D169/67" SH41/16" SD115/45"

chaise lon.rhf



L 105/41" H75/30" D169/67" SH41/16" SD115/45"

chaise lon.lhf



L 115/45" H75/30" D169/67" SH41/16" SD115/45"

maxi chaise on.rgt arm fac



L 115/45' H75/30" D169/67" SH41/16" SD115/45"

maxi chaise lon.lft arm fac



L 130/51" H75/30" D109/43" SH41/16" SD55/22"

square corner longside right

fold following the dotted line



matheola. cal 1093

CALIA

L Length - H Height - D Depth - SH Seat Height - SD Seat Depth Dimensions refer to maximum sizes of the version with closed mechanism (where available).

H75/30" D109/43" SH41/16" SD55/22"

longside left



dimensions

Description

∳SH

L 130/51" L 130/51"

L 130/51" H75/30" D106/42" H75 SH41/16" SD55/22" SH41

P55 P56

fix.back rhf fix.back lhf
ongside sq.cor longside sq.cor







DX





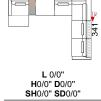




L 35/14" H35/14" D105/41" SH0/0" SD0/0"

083

table_c



SH0/0" SD0/0 V 0 5

602 + o83 + 560 +

144 + p55 + 310



