toby-wing_2.premium 1161_2

Model Code F5594

date of issue 16-07-19 revision 00 revision of 03-08-23 (the present replaces any previous versions)

Designer: centro studi interno

Structure: pinewood, multilayer and plywood covered with polyurethane foam covered with 100% polyester padding, additionally wrapped with thermo-bonded textile fabric coupled with cloth. Backrests and armrests rest on a metal mechanism*.

Spring system: elastic webbing

Seat Padding: seat cushions in ecological polyurethane foam covered with 100% polyester layer, additionally wrapped with thermo-bonded textile fabric coupled with cloth.

Back Padding: back cushions in fiber (synthetic fiberfill)

Arm Interior: armrests in ecological polyurethane foam covered with 100% polyester layer, additionally wrapped with thermo-bonded textile fabric coupled with cloth.

Removability: entirely removable covers.

Mechanisms: *the model is equipped with backrests and armrests that can be manually adjusted, so that the seat depth can be increased by 42 cm and the seat width can be increased by 25 cm per armrest side. The total depth of the model with backrests positioned outward is 141 cm, the opening range of the armrest positioned outward is 25 cm.

Standard feet: metal PM2121, h. 17.5 cm, in satinized finish. Alternatively, it is possible to choose among the standard or "special" finishes available on the sample book. Some versions may be equipped with hidden feet with a supporting structural function.

Optional feet: upon request and with a price surcharge indicated on the pricelist, the model is available with transparent methacrylate optional feet (PM2122), h. 17.5 cm. Some versions may be equipped with hidden feet with a supporting structural function.

Optional versions: armrest pillow (683) in fiber (synthetic fiberfill). Comfort headrest element (F55) in polyurethane foam covered with 100% polyester layer, supported by a shiny metal structure.





Density of seat and back kg/cbm (±5%) (1)

Markets	Seat	Back
1	30 Medium	
D - NL - CH		
USA - California		
GB	37 fire retardant	
Others	30 Medium	

Note: when no values/contents are specified in the chart, please refer to 'Others' field/area.

(¹¹)Density: volume mass apparently determined on materials without any kind of covers and according to the UNI EN ISO 845 regulations. Indicated values refer to production averages; the Company reserves the right, if needed, to make changes to the declared technical characteristics. Before use, if its advisable to look at the SAFETY INFORMATION TECHNIQUE for info regarding use and protection of people and of the environment, in compliance with existing EEC regulations.

Coverings

•			
	suggested	not suggested	not possible
thick leathers			✓
thin elastic leathers			✓
natural leathers			✓
fabric*	✓		
microfibre*	✓		
leather + split			✓
DeLuxe			✓
multi colour**			✓
multi-category**			✓
multi covering**			✓

Please note: for not removable models, only one colour fabric covers are available.


Components / Optional vers.





1161_F55

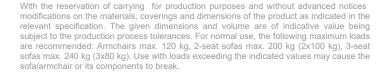
Feet



PM2121	PM2122

Ottoman







^{*} fabrics and microfibers are not available for the U.K. market

toby-wing_2. premium 1161_2



L Length - H Height - D Depth - SH Seat Height - SD Seat Depth Dimensions refer to maximum sizes of the version with closed mechanism (where available).





L 208/82"



L 228/90"







dimensions

H90/35" D113/44" SH44/17" SD58/23" version code

H90/35" D113/44" SH44/17" SD58/23"

L 104/41" H90/35" D113/44" SH44/17" SD58/23"

H90/35" D113/44" SH44/17" SD58/23"

H90/35" D113/44" SH44/17" SD58/23"

Description

3 seater

3 seater maxi

1 right arm facing chair left arm facing chair

L 104/41'

rhf maxi chair



I 114/45" H90/35" D113/44" SH44/17" SD58/23"

Ihf maxi chair



L 136/54' H90/35" D113/44" SH44/17" SD58/23"

Q86



I 136/54' H90/35" D113/44" SH44/17" SD58/23"

Q87

1 174/69 H90/35" D113/44" SH44/17" SD58/23"

310

1 174/69 H90/35" D113/44" SH44/17" SD58/23"

320

I 194/76' H90/35" D113/44" SH44/17" SD58/23"

592

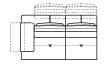
xl rhf chair



1right arm facing

1left arm facing 3

1 raf 3 str maxi



L 194/76" H90/35" D113/44" SH44/17" SD58/23"

1 laf 3 str maxi



L 138/54" H90/35" D113/44" SH44/17" SD58/23"

3 str with no

armrests

armless 3-seater

L 158/62"

H90/35" D113/44"

SH44/17" SD58/23"



L 119/47" H90/35" D113/44" SH44/17" SD58/23"

chr no arms

mer.rgt fac.ter

L 119/47" H90/35" D113/44" SH44/17" SD58/23"

chr no arms 3s no arm mer.lft fac. term mer.rgt fac.ter.





L 188/74" H90/35" D113/44" SH44/17" SD58/23"



L 208/82" H90/35" D113/44" SH44/17" SD58/23"

rhf mer.end maxi arml.3-str



L 208/82" H90/35" D113/44" SH44/17" SD58/23"

Ihf mer.end maxi



L 104/41" H90/35" D153/60" SH44/17" SD98/39"

chaise lon.rhf



L 104/41' H90/35" D153/60" SH44/17" SD98/39"

chaise lon.lhf



L 114/45" H90/35" D153/60" SH44/17" SD98/39"

maxi chaise on.rgt arm fac





toby-wing_2. premium 1161_2

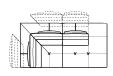


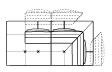
L Length - H Height - D Depth - SH Seat Height - SD Seat Depth Dimensions refer to maximum sizes of the version with closed mechanism (where available).















dimensions

H90/35" D153/60" SH44/17" SD98/39"

L 114/45" H90/35" D114/45" SH44/17" SD58/23"

L 232/91" H90/35" D114/45" SH44/17" SD58/23"

L 232/91" H90/35" D114/45" SH44/17" SD58/23"

L 103/41" H44/17" D70/28" SH0/0" SD0/0"

Description

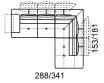
maxi chaise lon.lft arm fac square corner

q.cor.chr.sq.mer. rig.fac.

q.cor.chr.sq.mer.le rectang.ottoman







L 60/24" H22/9" **D**16/6" SH0/0" **SD**0/0"

comfort headrest

L 0/0" H0/0" **D**0/0" SH0/0" SD0/0"

<u>320</u> + 410

L 0/0" H0/0" D0/0" SH0/0" SD0/0"

320 + 043





